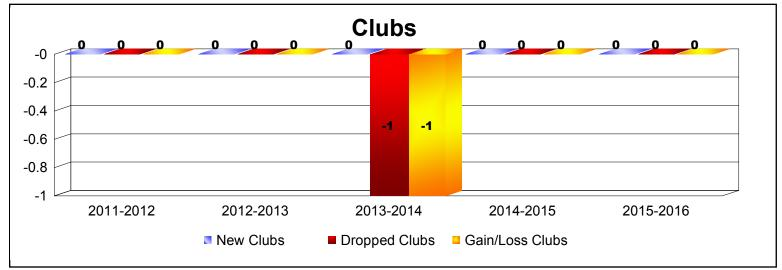
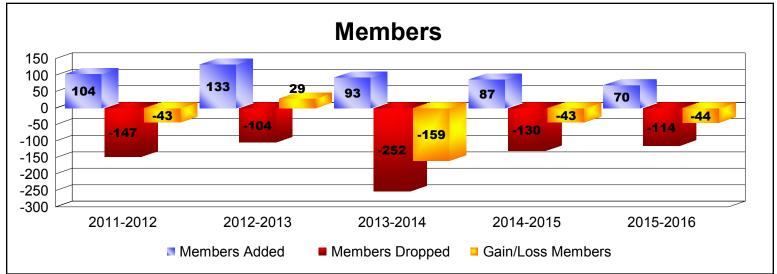
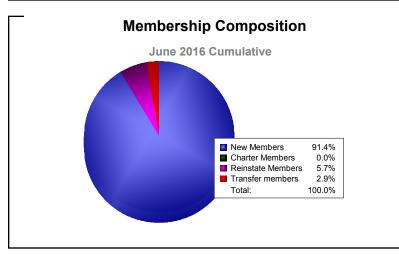
District 14 E

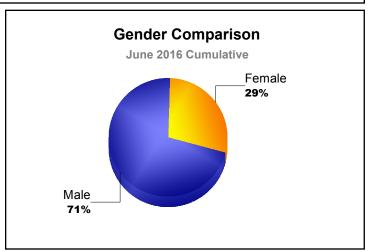
As of June 2016 Cumulative

Year	New Clubs	Dropped Clubs	Gain/ Loss Clubs	New Members	Charter Members	Reinstate Members	Transfer Members	Total Member Added	Total Members Dropped	Gain/ Loss Members
2011-2012	0	0	0	93	0	2	9	104	-147	-43
2012-2013	0	0	0	112	8	12	1	133	-104	29
2013-2014	0	-1	-1	72	0	2	19	93	-252	-159
2014-2015	0	0	0	82	0	1	4	87	-130	-43
2015-2016	0	0	0	64	0	4	2	70	-114	-44
Average	0	0	0	85	2	4	7	97	-149	-52









MBR0065 Page 1 of 1 9/15/2016 10:41:21AM